llacepix

HISTO-PATHOLOGY SERVICES

One stop solutions from wet tissue to digital archiving and analysis

Histology and Pathology are essential work-flows in biomarker discovery, translational research, drug development, and diagnostic test development. **Acepix Histo-pathology Services** are one-stop solutions from wet tissues to digial archiving and analysis to fullfil the needs of all applications.

Basic Histology Services

- FFPE processing Grossing and cassetting Processing and embedding TMA construction FFPE sectioning
- Cryo (OCT) processing Cryo-embedding Cryo-sectioning

Staining Services

Highest Quality

Fconomical

Histology staining H&E Special stain TUNEL

Pathology Services

Pathologist review

Pathology report

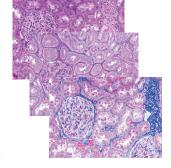
Advanced staining Immunohistochemistry (IHC) In situ hybridization (ISH) Automated staining

Comprehensive

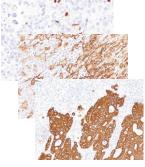
Fast Turnaround







Review by Board certified pathologists



Digital Pathology Services

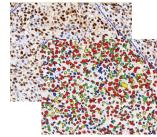
- Digital archiving
 - 40X whole slide scan Extended focus 100% QC for maxium quality

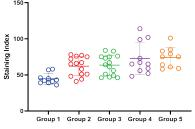
Digital image analysis Routine analysis of IHC and

special staining Custom algorithm development









www.acepixbio.com · info@acepixbio.com